## Rancho Murieta CSD

FISCAL YEAR 2020–21
PROPOSED BUDGET PRESENTATION
MAY 20, 2020





### Order of Discussion

#### Review of FY 2019-20 Budget Highlights

- Murieta Gardens II project update
- Major projects completed
- Summary of consulting work
- Other significant events

### Review of FY 2020-21 Budget

- Budget Process
- Budget Drivers & Assumptions
- FY 2020-21 Budget Summary
- March 27 Prop-218 Sample Bill Average Monthly Bill
- Final Sample Bill



## Order of Discussion Cont.

- Rate Comparisons
- Capital Improvement Projects List
- Reserves
- Questions



## 2019-20 Budget Highlights

#### General Government

- COVID-19 Response
- MGII 37 out of 78 Homes Occupied Bel Air Market Opens
- Consultant assistance with Financial Systems, and annual audit
- Cost Allocation Plan Redefines General Admin Overhead to Funds
- Five retirements nearly 75-years combined experience
- Restructured financial reporting
- Hired a new Controller
- Promoted Accounting Assistant to Accounting Supervisor



## 2019-20 Budget Highlights

#### Water/Sewer/Drainage Operations

- Cantova & Alameda Sewer Lift Station Upgrades
- Completed four Prop 84 Recycled Water Projects
- Culvert Replacement behind Wastewater Treatment Plant
- Manganese Water Event Management
- Fenced & Set Buoys in Chesbro Reservoir at Aeration Site
- Wastewater Plant Conversion to Hypochlorite (in progress)
- Freeze Environmental Compliance Worker Position



## 2019-20 Budget Highlights

#### **Security Operations**

- Implemented ABDI Dispatch System
- Implemented ABDI FastPass Gate Software
- Upgraded Gate Computer Hardware
- Upgraded Body Cameras for Patrol Officers
- Upgraded Mobile Data Computer to iPads with GPS
- Conducted Semi-Annual Staff Training Sessions
- Full Staffing Anticipated at Year-End



### **Budget Process**

- A budget workshop was held on February 27, 2020 to discuss preliminary budget assumptions and gather input from the public and District Directors.
- At the following the budget workshop, March 26, 2020, the first draft budget was presented and identified the maximum cost basis.
- Today is the First Reading of the proposed 2020-21 proposed rate increases, budget, and Capital Improvement Projects.
- Formal rate increases and budget adoption will take place at the June 17, 2020 Board meeting.



### **Budget Process**

- This Public Hearing is conducted where the public is invited to address the Board regarding budget ideas, questions, or concerns on the draft FY 20-21 Budget.
- The final budget and associated rates, which can be lower but not higher than the rates identified in the Proposition 218 notice, will be presented to the Board for approval and adoption at the Regular Board meeting on June 17, 2019 for a July 1, 2020 effective date.



### **Budget Process**

- During the interim period, between today and the June Board meeting, staff will continue to monitor potential areas of cost savings.
- This will be an effort to minimize the potential rate increase while still providing the quality of service expected by the residents of Rancho Murieta.



### Zero Sum Budget

#### Overall Revenues minus Overall Expenditures = Zero

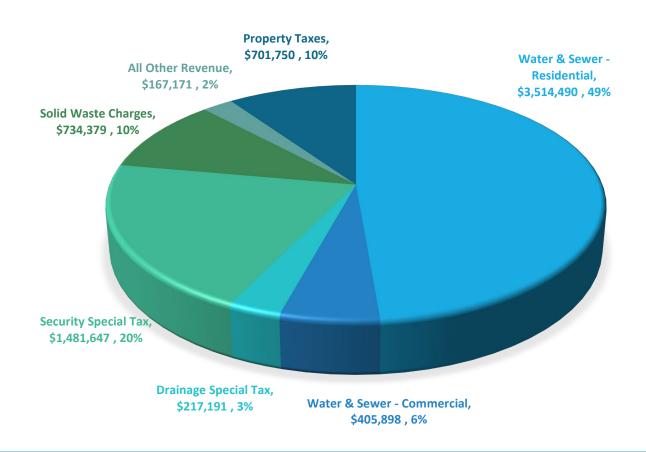
	<u>Revenues</u>	<b>Expenditures</b>
General Administration	188,237	1,825,904
Water	2,507,729	1,816,956
Sewer	1,513,570	1,248,848
Drainage	281,713	204,778
Solid Waste	735,479	715,708
Security	1,995,799	1,410,332
	7,222,527	7,222,527

May 20, 2020 10



### **General Revenues**

#### WHERE THE MONEY COMES FROM

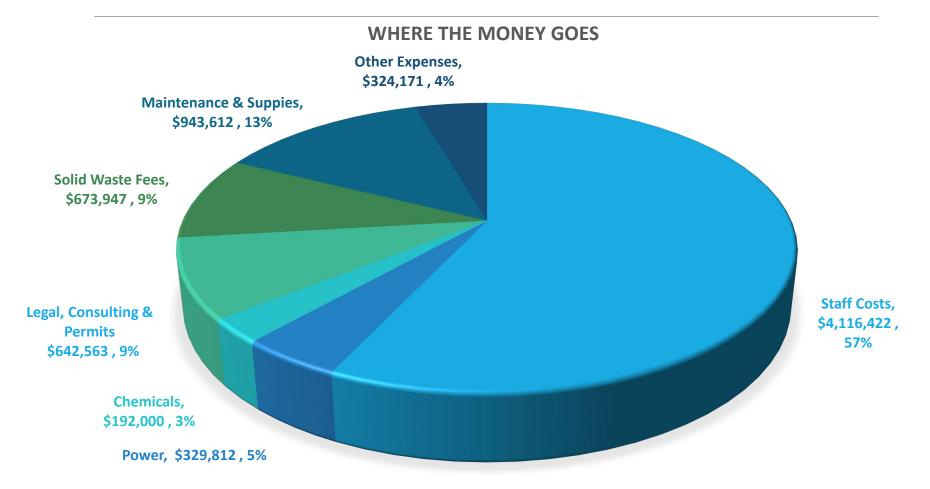




#### Revenues

- COVID-19 Response = Zero Rate Increase for Sewer & Water
- Overall Residential Sales Increase from Murieta Gardens II
- 14 new connections phased over the year
- ❖ Water consumption projected to remain steady over calendar year 2020 demands
- Sacramento County property tax projected to increase \$27,380
- COVID-19 Response Pauses Property Tax Contributions to Drainage and Security Reserves
- Rate increases of 2% on the residential monthly bill for Drainage and Security.







### **Expenses - Staffing**

- General Wages and Employer Costs
  - 2.25% Estimated Wage Increase for Represented Employees
  - \$30,000 Pay for Performance pool (unrepresented)
  - No change in funding level of Other Post Employment Benefits, \$150K - Annual Required Contribution (OPEB ARC)
  - Projected 10% increase in medical premium January 2021
  - Staffing costs reflects new retirees and new hires.



### Staffing Expenses Continued

- Wages and Employer Costs Overall 3.71% Increase
- CalPERS Retirement and Unfunded Liability Increases
  - Classic PERS Members hired before January 1, 2013
  - 2% at 55 Plan 11.031% plus \$20,873/month PERS employer flat contribution rate
  - PEPRA PERS Members hired after January 1, 2013
  - 2% at 62 Plan 7.732% plus \$346/month PERS employer flat contribution rate



### **Expenses**

- 8.75% increase in SMUD fixed rates 3-step increase through January 1, 2021
- \$32K Budgeted for District Share of Lone Pine Drive CIA Ditch Repair
- \$39K GSRMA Liability and Workers Comp Increase
- \$20K Funding for College Intern.
- \$55K Increase in Maintenance/Repairs at the Wastewater Treatment Plant
- \$25K Unrestricted Reserves to Determine Financial System Replacement Options
- \$20K Reserves Utilized to Conduct a Current Fund Analysis
- \$24K Security Reserves to fund LPR and Camera System Upgrades



#### **Approved Positions by Department**

	<b>Approved</b>	<b>Approved</b>	<b>Approved</b>	Proposed
	2017-18	2018-19	2019-20	2020-21
Administration	6.0	7.0	7.0	7.0
Water/Sewer	12.5	12.5	12.5	11.5
Security	17.0	17.0	<b>17.0</b>	<u>17.0</u>
Total	35.5	36.5	36.5	35.5

Freeze Water/Sewer Compliance Officer for Two-Years



#### SAMPLE BILL

#### Rancho Murieta Community Services District

	<b>Average Mont</b>	hly Customer Bill				
Residential Metered Lot		Current Monthly Rates	Proposed Monthly Rates	\$	%	
			July 1, 2019	July 1, 2020	Change	Change
1	<i>N</i> ater	Average Usage in CF	1,426	1,426		
	Residential Base	e (excluding reserves)	\$37.97	\$37.97	\$0.00	0.0%
	Reserve Co	ntribution	7.75	7.75	-	0.0%
	Total Residentia	l Base	\$45.72	\$45.72	\$0.00	0.0%
old rate	Water Usage	\$.0191 per cubic foot	27.24			
new rate	Water Usage	\$.0191 per cubic foot		27.24	-	0.0%
•	Total Water		\$72.96	\$72.96	\$0.00	0.0%
1	NTP Debt Service	Charge (interfund borrowing)	6.00	6.00	_	0.0%
;	Sewer					
	Residential Base	e (excluding reserves)	42.77	42.77	(0.00)	0.0%
	Reserve Co	ntribution	6.76	6.76	_	0.0%
	Total Residentia	l Base	49.53	\$49.53	(\$0.00)	0.0%
!	Solid Waste (avg	. 64 Gallon Container)	22.44	23.51	1.07	4.8%
;	Security Tax (Max	imum Tax Ceiling \$30.32)	29.73	30.32	0.59	2.0%
I	Orainage Tax (Max	rimum Tax Ceiling \$5.22)	5.22	5.32	0.10	2.0%
		Total RMCSD Bill	\$185.88	\$187.65	\$1.77	0.95%



#### SAMPLE BILL

#### Rancho Murieta Community Services District

Average Montl	nly Customer Bill				
Murieta Village & Mu	ırieta Gardens II	Current Monthly	Proposed Monthly		
_		Rates	Rates	\$	%
		July 1, 2019	July 1, 2020	Change	Change
Water	Average Usage in CF	418	418		
Residential Base	)	\$37.97	\$37.97	\$0.00	0.0%
Reserve Cor	ntribution	7.75	7.75	-	0.0%
Total Residential	Base	\$45.72	\$45.72	\$0.00	0.0%
old rate Water Usage	\$.0191 per cubic foot	7.98			
new rate Water Usage	\$.0191 per cubic foot		7.98	_	0.0%
Total Water		\$53.70	\$53.70	\$0.00	0.0%
*WTP Debt Service	e Charge (interfund borrowing)	6.00	6.00	-	0.0%
Sewer					
Residential Base	e (excluding reserves)	42.77	42.77	(0.00)	0.0%
Reserve Cor	ntribution	6.76	6.76	-	0.0%
Total Residential	Base	\$ 49.53	\$ 49.53	\$ (0.00)	0.0%
Solid Waste (avg.	64 Gallon Container)	22.44	23.51	1.07	4.8%
Security Tax (Maxi	mum Tax Ceiling \$7.31)	7.17	7.31	0.14	2.0%
Drainage Tax (Max	imum Tax Ceiling \$3.56)	3.49	3.56	0.07	2.0%
	Total RMCSD Bill	\$ 142.33	\$ 143.61	\$ 1.28	0.90%

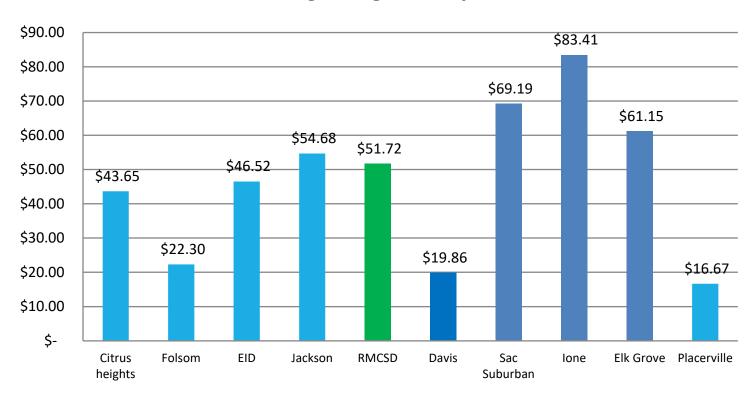


## Proposed RMA Rate Increase

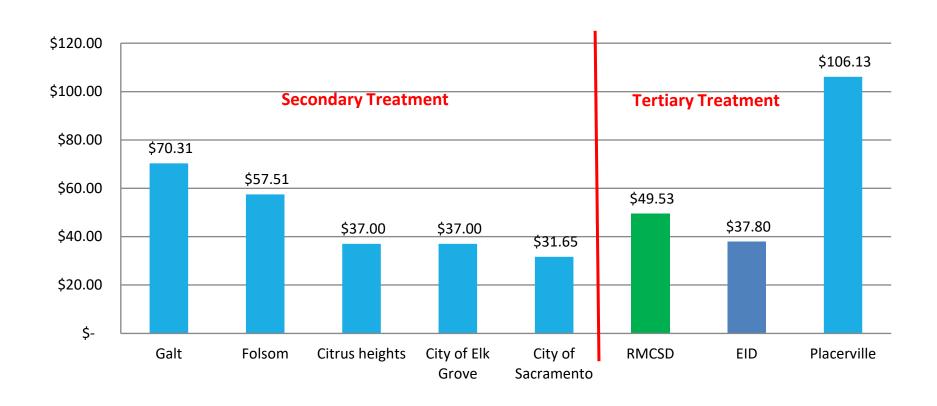
Residential metered lot	Current Rate 2019-20	Proposed Rate 2020-21	Percent Increase
Security	\$29.73	\$30.32	2.0%
Water			
Base Charge	\$45.72	\$45.72	0.0%
Consumption/cubic foot	\$.0191	\$.0191	0.0%
WTP Debt Service Charge	\$6.00	\$6.00	0.0%
Sewer	\$49.53	\$49.53	0.0%
Drainage	\$5.22	\$5.32	2.0%
Solid Waste			
64 gallon container	\$22.44	\$23.51	4.8%



#### 2020 Water Rate Comparison 1,426 cf usage, Single Family Residence

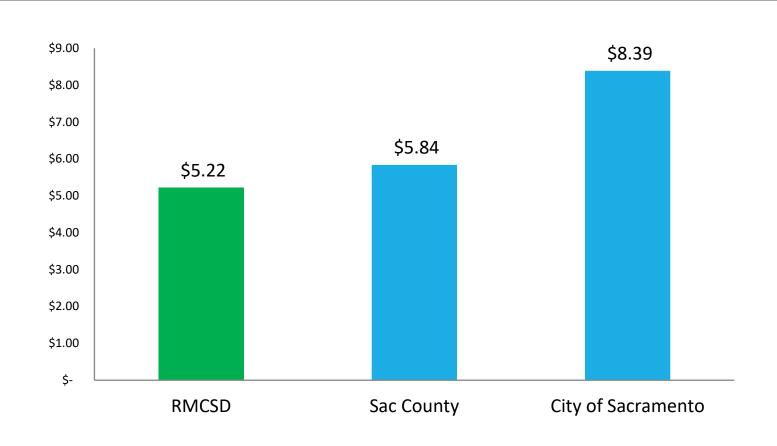






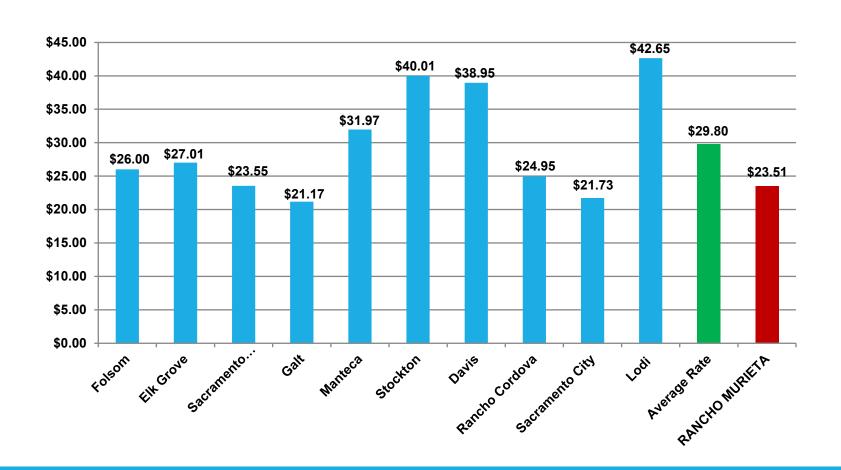


## Drainage Rates Comparison



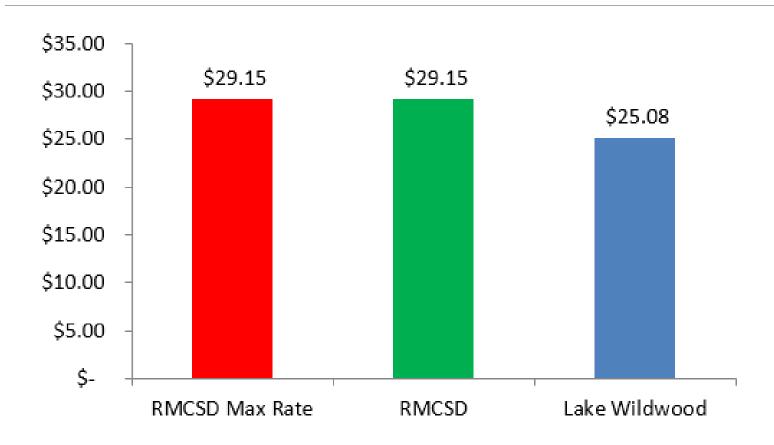


## Solid Waste Rates Comparison





## **Security Rates Comparison**





## Capital Improvement / Replacement Projects

	O MURIETA COMMUNITY SERVICES DIS	STRICT			May 18, 2020
020-21 C Project Number	CAPITAL PROJECTS Project Description	Budget Amount		Funding Source	Status
	Water (1) / Sewer Department (2)			<u> </u>	
21-01-1	Murieta Village Distribution System Replacement	\$	877,000	Water Replacement Reserves	proposed
21-02-1	WTP Chlorine Gas to Bleach Conversion	\$	352,940	Capital Improvement Reserves	proposed
21-03-1	Rio Oso Pump Station - Generator	\$	65,000	Replacement Reserves - Water	proposed
21-04-1	Rio Oso Pump Station - VFD Replacements	\$	60,000	Replacement Reserves - Water	proposed
21-05-1	WTP Compressor replacements	\$	25,000	Replacement Reserves - Water	proposed
21-06-1	Water Meter replacements	\$	60,000	Replacement Reserves - Water	proposed
21-07-1	Granlees Diversion Intake piping	\$	85,000	Replacement Reserves - Water	proposed
21-08-2	Main Lift North Generator replacement	\$	125,000	Replacement Reserves - Sewer	proposed
	Department Subtotal	\$	1,649,940		
	Drainage Department				
	No CIP item for Security planned for FY 20-21	\$	-		
	Department Subtotal	\$	-		
	Security Department				
21-09-3	Security License Plate Reader Replacement	\$	3,500	Security Replacement Reserves	proposed
21-10-3	Security Camera Storage Replacement	\$	18,000	Security Replacement Reserves	proposed
	Department Subtotal	\$	21,500		
	Admin Department				
21-11-4	Financial System Replacement RFP	\$	25,000	Administrative Replacement Reserves	proposed
	Department Subtotal	\$	25,000		
	2020-21 Grand Totals	\$	1,696,440		



# QUESTIONS & ANSWERS